INDUSTRIAL DOOR **ACTIVATION SENSORS**

Active Infrared Motion and Presence Detection





FEATURES

- Installation height up to 4m
- Presence detection capability ensures safety in and around the door close area.
- Presence timer settings adjustable to 2 seconds, 1 min, 10 min, and infinity(∞).
- The sensing area consists of 4 rows of beams parallel to the door. Each row contains 12 individual beams.
- Sensing area, presence timer, body angle and sensitivity can be easily adjusted.
- 4-frequency setting to avoid cross interference between sensors in close proximity.
- Slim attractive design.
- Operation 12-24V AC/DC, Form C common relay
- Excellent filter to avoid unnecessary door openings caused by falling snow or leaves.



MEETING YOUR **SENSING** REQUIREMENTS



- Active Infrared Motion and Presence detection sensor specifically designed for the industrial door activation.
- 决 Infinity presence timer setting increases user safety and ensures that fast roll doors are not damaged by objects left in the door close area.







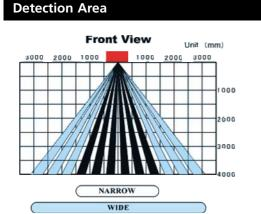


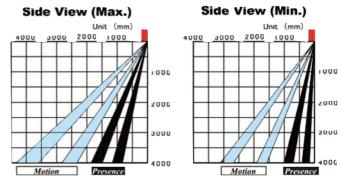
Active Infrared Motion and Presence Detection

Dimensions Unit (mm) 260 Lindicato. Connection cable Red Red Red Red Red Red Red Green Output White

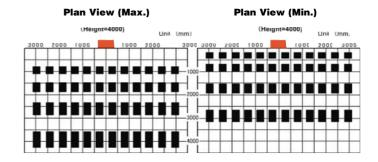
Model HR98i (Motion & Presence) **Detection Method** Active Infrared Detection Installation Height 2400 to 4000 mm **Pattern Adjustments** Wide or Narrow Pattern Width (Side Dial) 1 to 4 Rows Pattern Depth (Dip Switches) Angle Adjustment 0°to 10° in 5 steps (Body Angle) **Presence Detection** Rows 1 & 2 (Door side) **Motion Detection** Rows 3 & 4 (Approach side) Presence Timer 2 sec. 1 min. 10 min. ∞ 12 to 24V AC or DC ±10% **Power Supply** AC24V-3VA , AC12V-3VA **Power Consumption** DC24V-75mA, DC12V-150mA **Output Contact** Relay contact : DC50V 0.1A (Resistance Load) Yellow Cable: Close when detecting Green Cable: Open when detecting White Cable: Common **Output Holding Time** Approx. 0.5 sec. Indication Power on: Green = ON Detecting: Red = ON Hunting Door : Orange = ON Self Diagnostic Function: Red/Green = Flashing **Temperature Range** -20°C to +60°C Weight Approx. 350g Color Black Accessories Connection Cable **Mounting Template** Mounting Screws Installation Instructions

NOTE: Specifications may change without prior notice





• Outer 3 rows can be deleted one by one using dipswitches.





HOTRON IRELAND LTD.

Width Adjustment

37 Dublin Street (2nd Floor), Carlow, Ireland. Tel: +353-(0)503-40345 · Fax: +353-(0)503-40543 URL: http://www.hotron.com

HOTRON CO. LTD.

1-11-26 Hyakunin-Cho Shinjuku-ku, Tokyo 169-0073, Japan.

NARROW

Tel: +81-3-5330-9221 · Fax: +81-3-5330-9222

URL: http://www.hotron.co.jp

